Q3 Results 2018

interacting . together

UniCredit . Kepler Cheuvreux 18th German Corporate Conference

Investor Presentation 22 January 2019



Disclaimer

- This presentation was prepared by PORR AG (the "Company") solely for use at investors' meetings and is provided solely for informational purposes.
- This presentation dates from 22 January 2019. The facts and information contained herein might be subject to revision in the future. Neither the delivery of this presentation nor any further discussions of the Company with any of the recipients shall, under any circumstances, create any implication that there has been no change in the affairs of the Company since such date. None of the Company or any of its subsidiaries or any of its shareholders or any of such person's directors, officers, employees or advisors nor any other person makes any representation or warranty, express or implied as to, and no reliance should be placed on, the accuracy or completeness of the information contained in this presentation. None of the Company or any of its subsidiaries or any of its shareholders or any of such person's directors, officers, employees and advisors nor any other person shall have any liability whatsoever for any loss howsoever arising, directly or indirectly, from any use of this presentation. The same applies to information contained in other material made available at the meeting.
- This document is selective in nature and is intended to provide an introduction to, and overview of, the business of the Company. Wherever external sources are quoted in this presentation, such external information or statistics should not be interpreted as having been adopted or endorsed by the Company as being accurate.
- This presentation contains forward-looking statements relating to the business, financial performance and results of the Company and/or the industry in which the Company operates. These statements generally are identified by words such as "believes", "expects", "predicts", "intends", "projects", "plans", "estimates", "aims", "foresees", "anticipates", "targets", and similar expressions. The forward-looking statements, including but not limited to assumptions, opinions and views of the Company or information from third party sources, contained in this presentation are based on current plans, estimates, assumptions and projections and involve uncertainties and risks. Various factors could cause actual future results, performance or events to differ materially from those described in these statements. The Company does not represent or guarantee that the assumptions underlying such forward-looking statements are free from errors nor do they accept any responsibility for the future accuracy of the opinions expressed in this presentation. No obligation is assumed to update any forward-looking statements.
- By accepting this presentation you acknowledge that you will be solely responsible for your own assessment of the market and of the market position of the Company and that you will conduct your own analysis and be solely responsible for forming your own view of the potential future performance of the Company's business.

Highlights Q3 2018



07. August / Expressway S61 in Poland



14. August / Once-in-a-century tunnel project - Brenner Basetunnel



27. August / Largest rail construction tender LK 93 in Poland



29. August / Takeover of Alpine Bau CZ a.s.



09. September / New PORR educational campus



15. September / Residential project incl. school in Vienna



Solid Three Quarters 2018



Solid market position: double-digit production output growth (+21.3%)

Operational performance: EBT up to EUR 31.2m (+9.9%)

Another all-time high order book of EUR 6.8bn

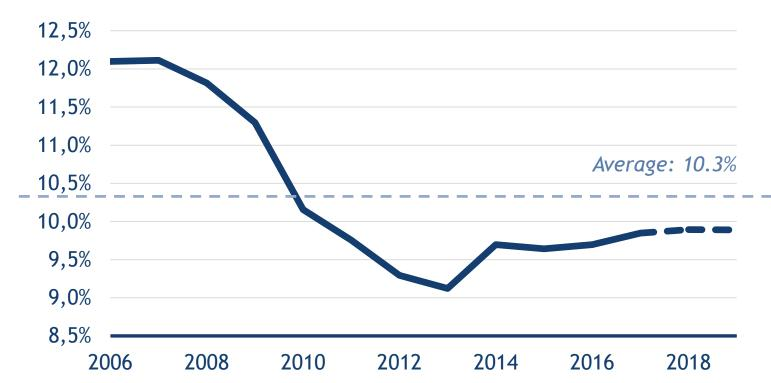
Underproportional increase of seasonal net debt (EUR 460.3m)

Outlook 2018: production output of at least EUR 5.3bn, a good year



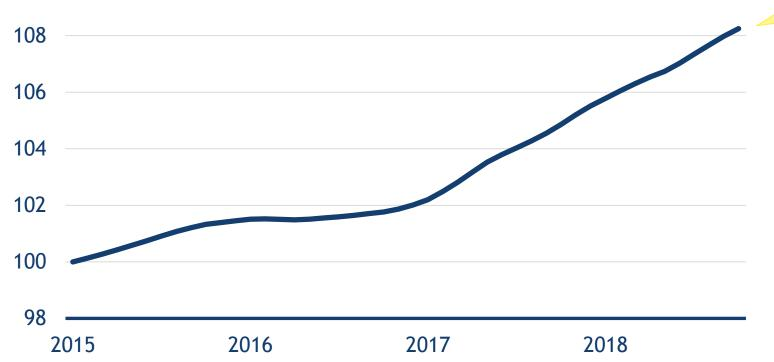
Construction Cycle in a Nutshell

Construction output in % of GDP



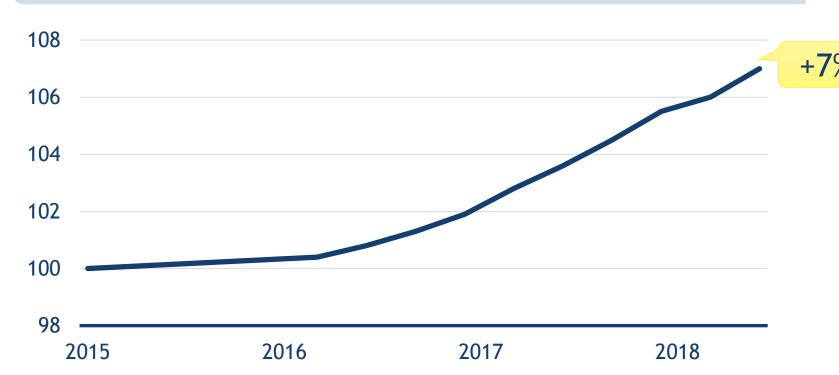
Cycle not at peak yet ...

Construction Cost in AUSTRIA¹



... Whereas price rises for commodities and constr. materials

Construction Cost in **GERMANY**¹



... Significant wage hikes (in Germany up to 6.6%)

Construction Cost in POLAND¹

130

120

110

100

90

80

70

2015

2016

2017

2018

... Tremendous cost increases visible in Poland

¹ Base: 31.12.2014

Sources: Euroconstruct Reports (2010-2018), OeNB, statista.de, Statistics Poland

Investor Presentation • 22/01/2019 • 5



Market Screenshot

Austria

- Economic boom, rising GDP forecast
- PORR as a top league player
- Full order books and opportunities across all construction sectors

Germany

- Economic upswing remains but limited due to resource and cost constraints
- Huge investment backlog in infrastructure and transport sector
- PORR as major player competing for civil engineering projects

Switzerland

- Stable economic development
- High backlog in building construction
- Demand for non-residential, roads and railway construction

Poland

- Strong economic upturn
- Most intense cost pressure for materials as well as shortage of labour
- Infrastructure projects financed by **EU-Cohesion fund** until 2022

Czech Republic

- Stable economic development is limited by labour shortage
- New traffic infrastructure projects to be launched to the market
- Alpine Bau CZ a.s. as a strategic investment



Strong Production Output Growth

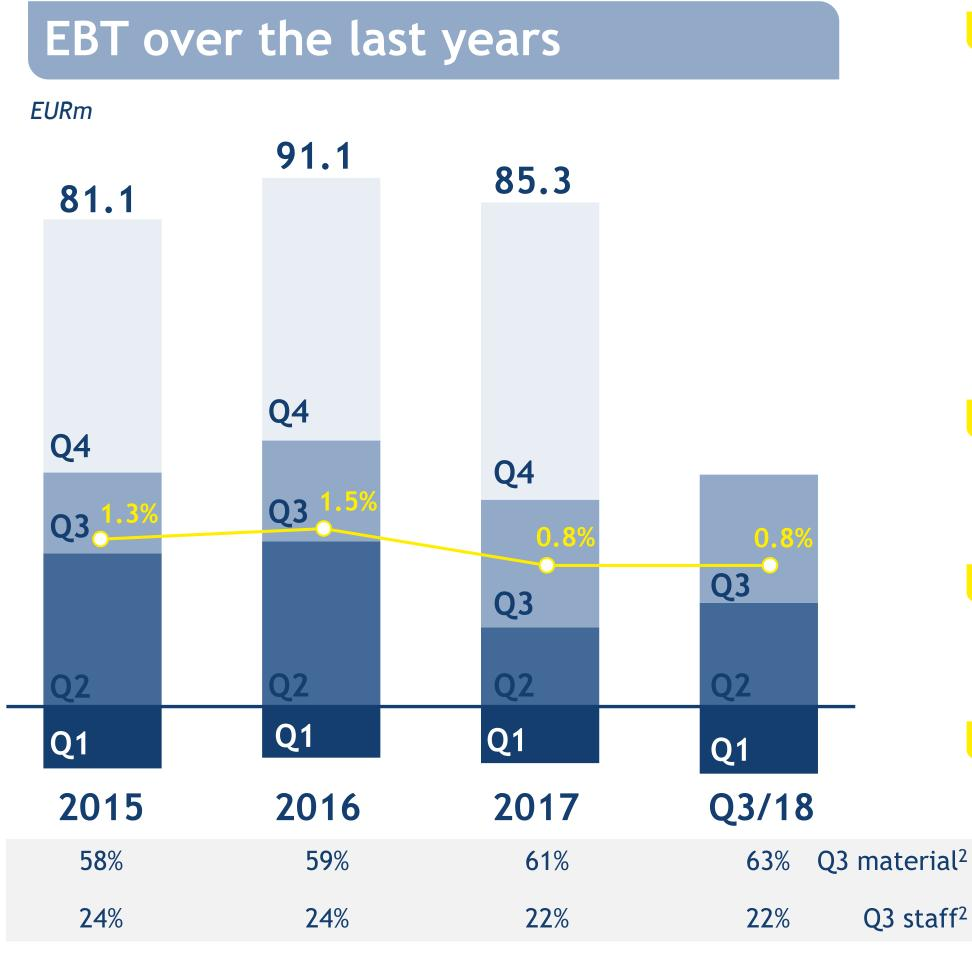


Output increases as expected: +21.3%

- Driven by all business units
- Supported by the acquisitions made in 2017
- Growth particularly in Austria, Germany and Poland
- Executing highest-profile infrastructure and industrial engineering projects



Q3 EBT Performance



- **EBT** increased to **31.2m** (+9.9%)
 - higher material cost¹ (+24.7%)
 - headcount under control (+16.8%)
 - higher D&A due to acquisitions (+12.8%)
- EPS growth to EUR 0.71 (Q3/17: EUR 0.66)
- Stable EBT margin of 0.8% despite market challenges
- Poland remains challenging due to double-digit percent cost increases

9M 2018 EBT margin in % of production output

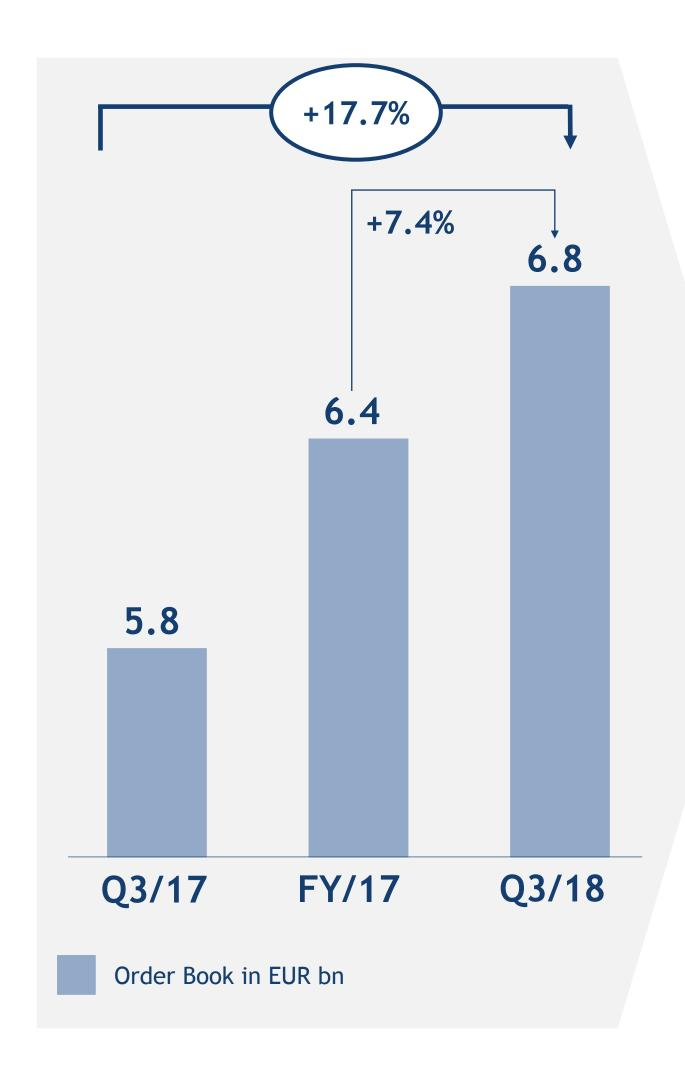
Investor Presentation • 22/01/2019 • 8



¹ Cost of materials = material + purchased services

² Q3 2018 cost ratios as a percentage of production output

Order Book at a High Level



- Order book of **EUR 6.8bn** remains **strong**
- Steady order inflow in Q3
- Large-scale projects in infrastructure and industrial engineering
- Selective tendering on projects

Top 5 New Orders Q1-Q3 2018

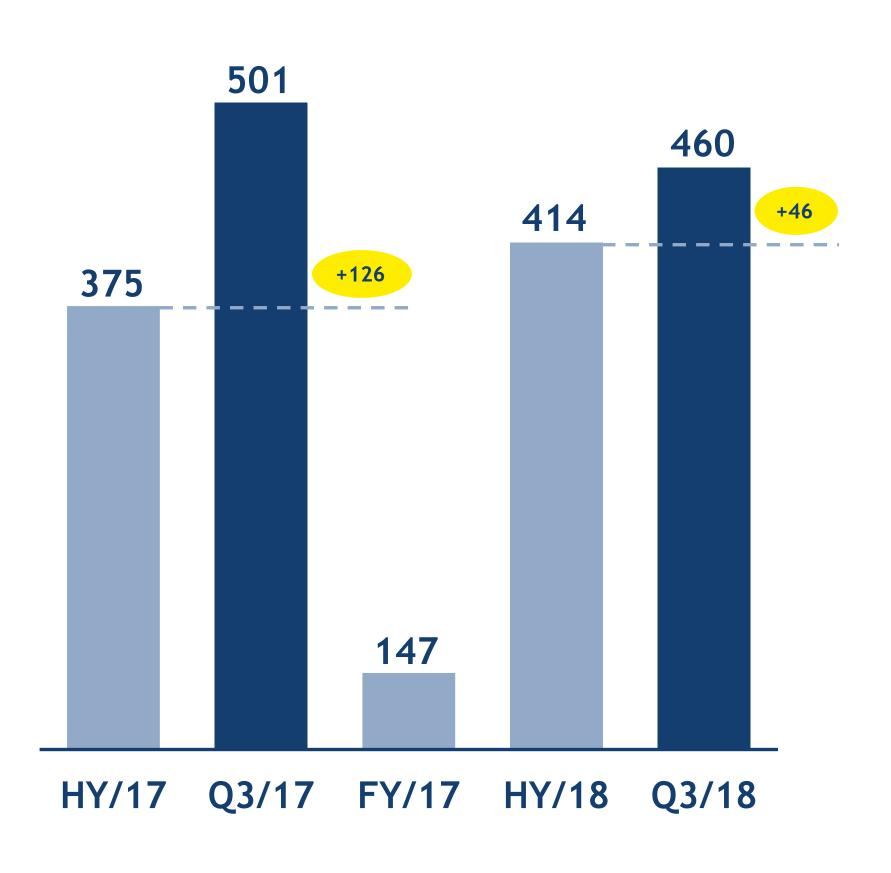
Selected Projects	Country	EUR m ¹	Plan
Brenner Base Tunnel, Tyrol	AT	531.3	2018-2024
FAIR ring accelerator, Darmstadt	DE	207.0	2018-2021
Railroad LK 93 Oswiecim - Czechowice-Dziedczice	PL	115.5	2018-2021
S61 Expressway Szczuczyn - Elk	PL	92.7	2018-2021
Building Constr. (Residential) in Munich	DE	75.3	2018-2021

¹ Stated values are project values at time of contract award



Improved Q3 Net Debt

EURm



- Usual **seasonal** quarter increase
- Lower quarter-on-quarter increase (EUR +46m vs. EUR +126m)
- Q3 net debt of EUR 460.3m below quarter level in Q3/17 of EUR 500.5m
- Focus on **steering** key financials and active working capital management



Outlook 2018



No change in construction boom foreseen: demand should exceed supply



Production output for 2018: ≥ EUR 5.3bn



Good earnings performance in the transition year 2018, underlying market conditions remain challenging



Mid-term margin goal of EBT 3.0%



Communicated dividend policy confirmed



About PORR



PORR as an Investment

Strong Core

- Market leader in domestic Austrian market
- Strong footprint in five European home markets (88% of total)
- Construction demand higher than supply

USP

- Landmark projects across every sector
- One-stop-shop: value chain in-house
- Order backlog of EUR 6.8bn: full capacity utilisation far beyond 2018

Focus

- Focus on profitability and sound balance sheet
- Focus on risk-profile and balanced quality of order book
- Focus on innovation and technology

Capital Market

- Attractive dividend policy
- Continuity in payout ratio (30-50% of net profit)
- Shareholder value of prime importance



PORR - At a Glance

Business Units

- 1 AT/CH/CZ (home markets)
- DE (home market)
- International (project market)
- Environmental, healthcare & serv.

Key Facts Q3/18

Prod. output Employees EUR 4.1bn ~18,802 (+21.3%) (+8.8%)

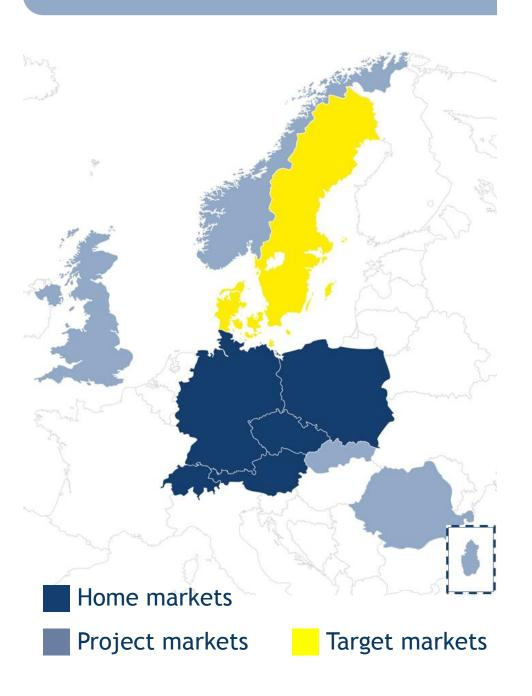
Backlog EBT EUR 6.8bn EUR 31.2m

(+17.7%)

(+9.9%)

PORR, a leading full service provider in the construction sector

Markets













No Change in Strategy - Focus on Execution

Intelligent Growth

Leading in home markets

Profitable project markets

Promising target markets

3%
sustainable
EBT margin

Not the biggest, but the best

Focus on earnings instead on output

Strict cost & risk management

Strong capital base

Leading role in innovation and technology

Excellent customer relationship

Best place to work




Construction matters

Ongoing urbanisation



80% of population to live in urban areas in Europe by 2050

Infrastructure



Infrastructure investment gap remains

New Standards



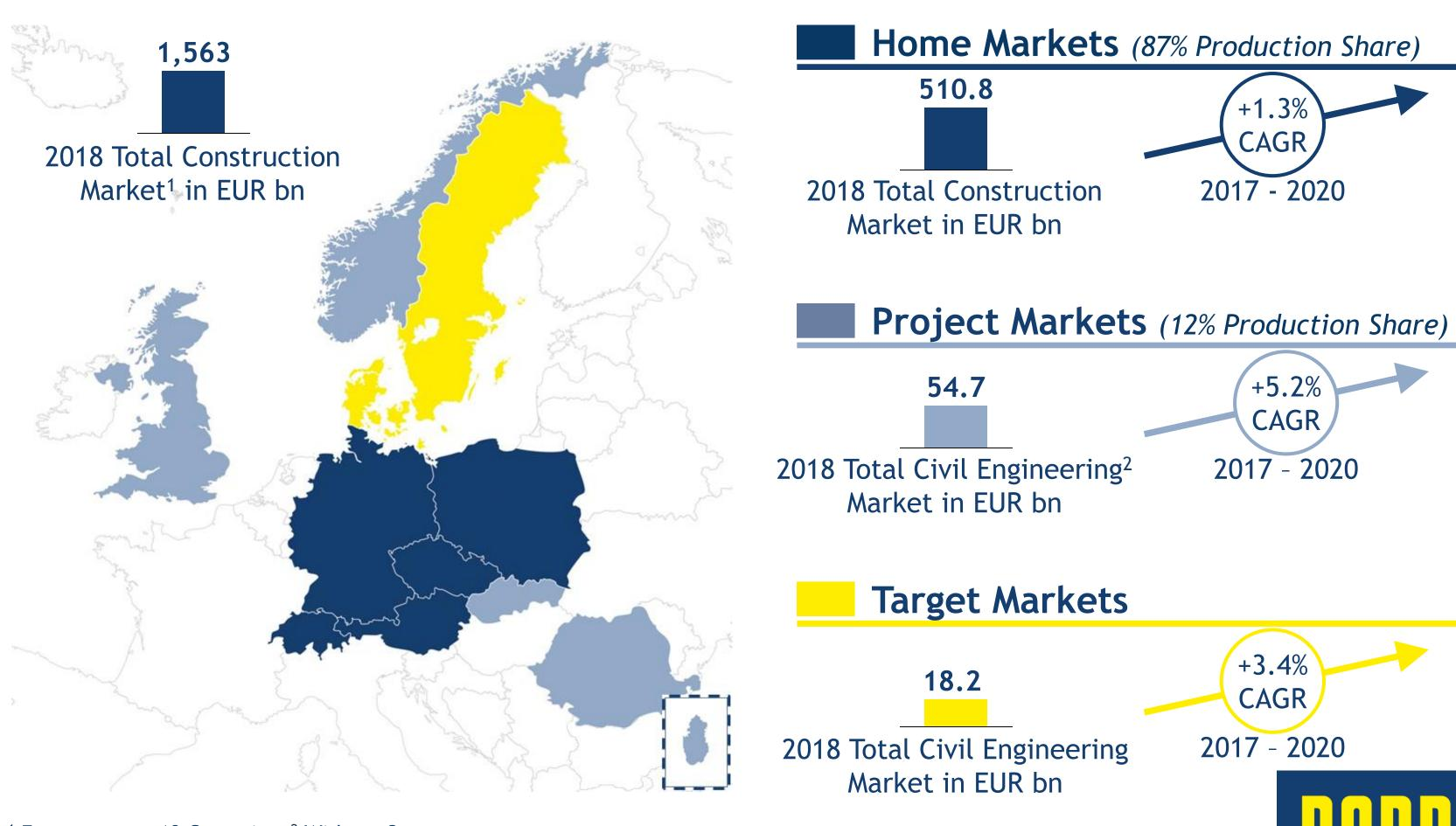
"Paperless" in construction unleashes value

- Ongoing urbanization, high demand for infrastructure as well ageing infrastructure as key drivers of growth
- Sizeable investment plans in infrastructure
 (Germany: 270bn by 2030, Austria: 30bn by 2022, Poland/PKP: 83bn by 2020)
- Technology capture the shift of client needs as well increasing complexity of projects



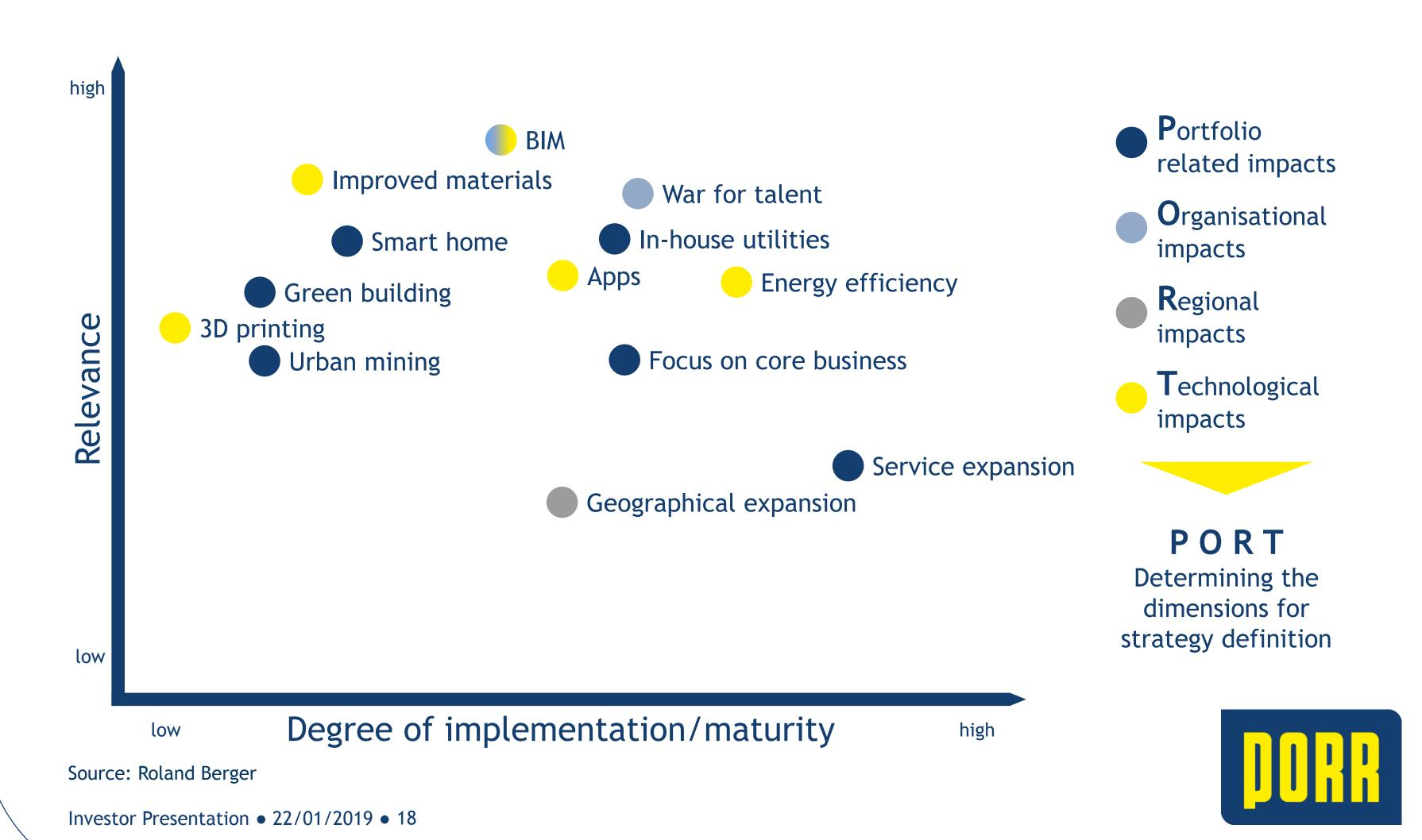
Source: UN, BBVA Research, German national transport plan 2030, BMVIT, PKP

Total Construction Markets on a Growing Path

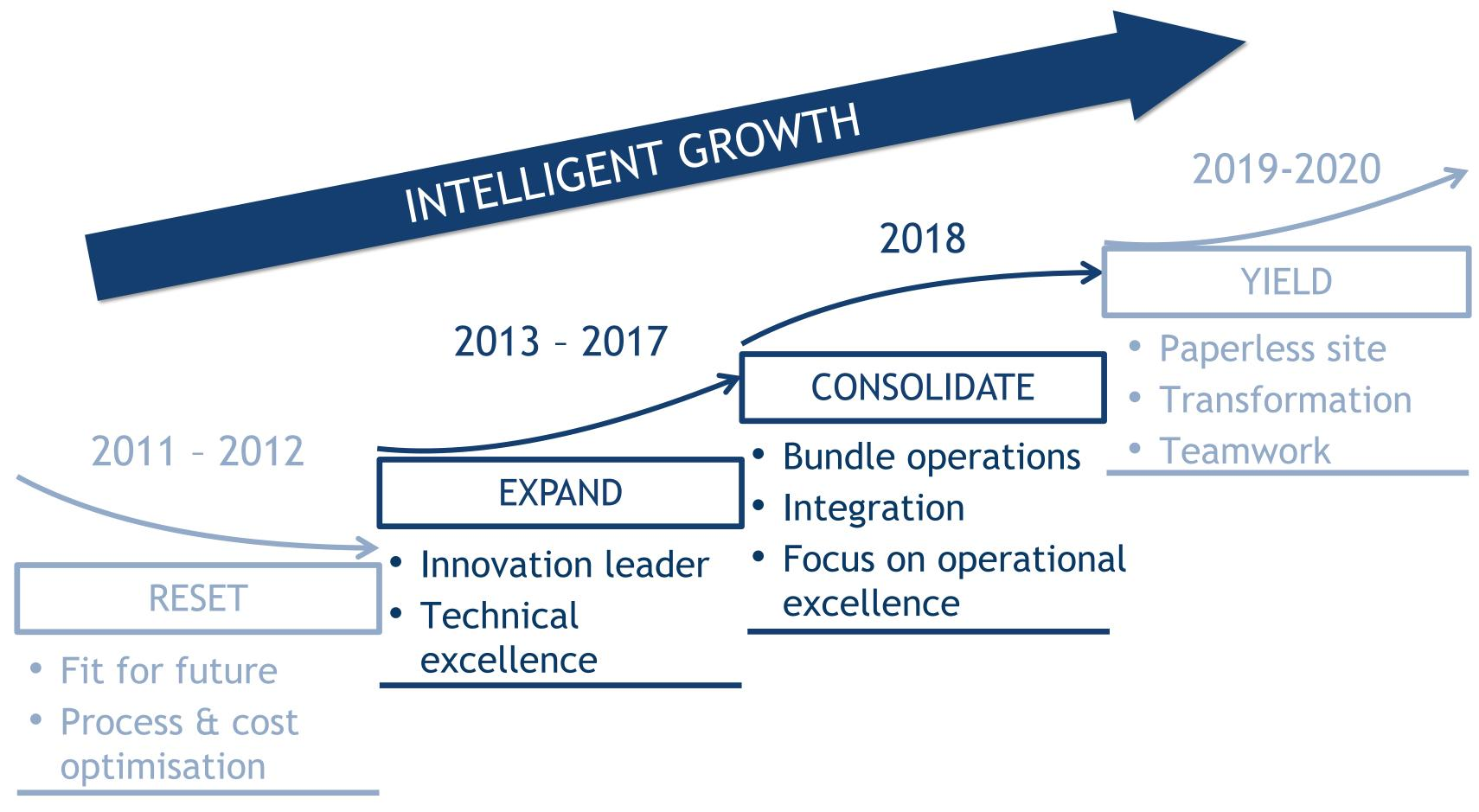


¹ Euroconstruct-19 Countries, ² Without Qatar Source: 85th EUROCONSTRUCT Summary Report, European Commission Investor Presentation ● 22/01/2019 ● 17

Selected Future Trends in Construction



2018: Year of Consolidation





PORR in 2018

STRONG CORE

- Five home
 markets with
 strong local power
- #1 Scale in Austria
- Differentiate through portfolio of projects with different sizes

INTERNATIONAL

- PORR competes internationally in selective projects in civil engineering
- Sectors fit with competitive knowhow

OPERATIONAL

 Focus on operational excellence, project control, cash and cost discipline

THINK BEYOND

- Portfolio complemented by activities driving construction and margins
- E.g. positioning in additional segments (eg. pipeline constr. in Poland), export products

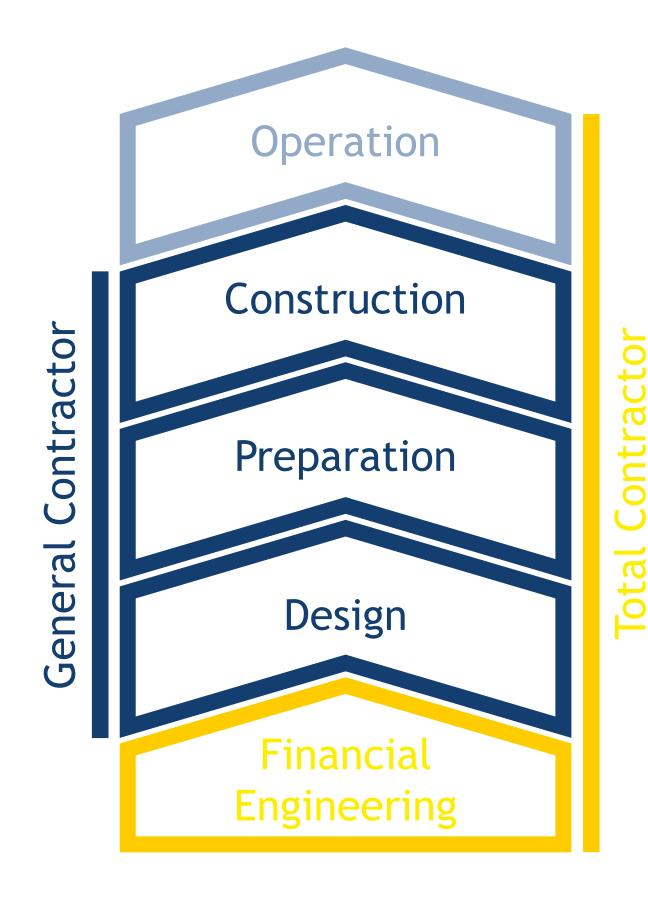


Construction Boom - General Building

PHASE I PHASE III PHASE II (Growth) (Consolidation) (On-hold line) Bidding high selective very selective activity Pricing aggressive conservative very conservative strategy Risk high limited very limited appetite Order growing leveling falling book



General/Total Contractor with Expertise in Lean Construction



- PORR focus purely on construction and builds as much as possible itself
- Strong core competencies alongside the construction value chain (e.g. Lean Construction)
- Within single segments PORR develops unique expertise (e.g. civil engineering) to be "best in class"
 - Where our specific knowledge gives us an edge, we selectively extend our service portfolio, e.g.:







Addressing Critical Challenges for Operational Excellence

Technology driven by increasing customer need and cost pressure

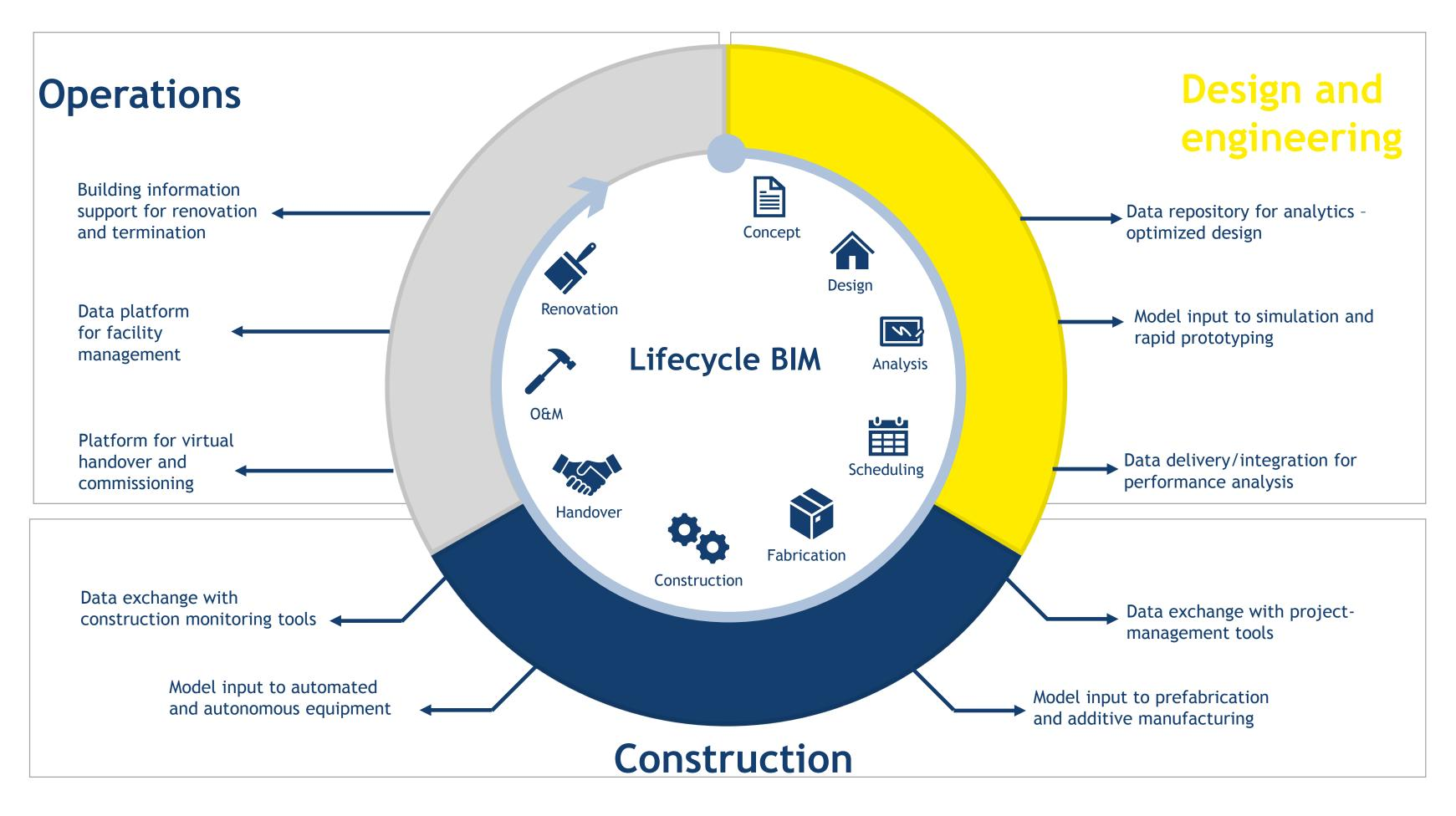
PAPERLESS CORE PLANNING/ CALCULATION LEAN CONSTRUCTION

- Paperless workflows save time and cost
- Machine-2-Machine
 (IoT/connected equipment)
- PORR Apps

- BIM 5D = 3D + time and cost/quality
- Increase transparency and efficiency along the whole construction process
- Full transparency
- Minimize waste of materials, time and effort
- Connected stakeholders



Building Information Modelling (BIM)



Source: BCG

Investor Presentation • 22/01/2019 • 24



LEAN @ BMW





ALIGNMENT TO.

- LEAN in Design & Construction
- Integrated BIM Model
- Collaboration and Partnering
- Supply Chain Involvement (off-site pre-produced material)

CUSTOMER FEEDBACK.

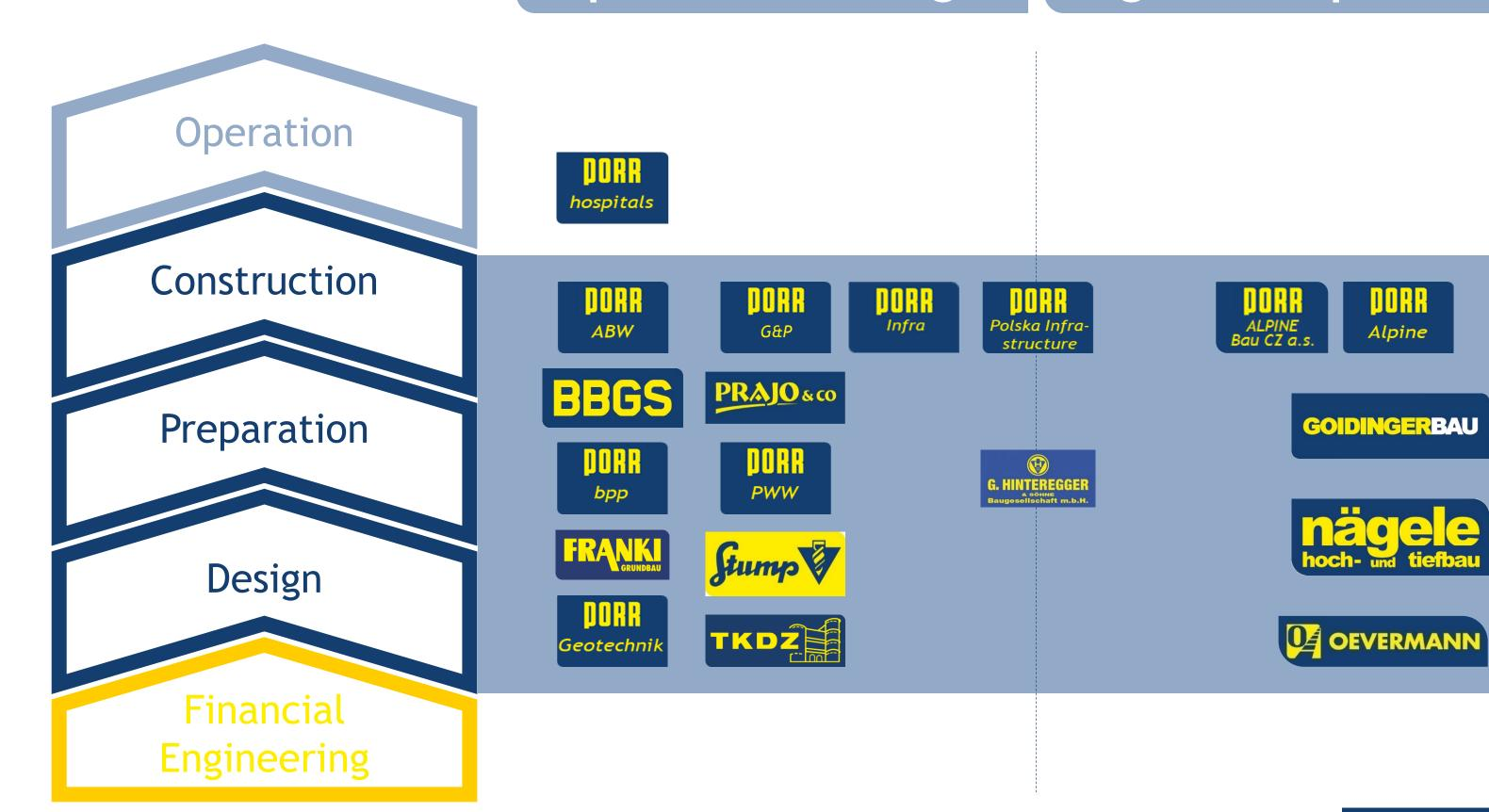
- Full Visibility (Live Track)
- Stability through Takt Planning
- Zero Claims
- Zero Delay
- Zero Days Schedule Deviation
- Great Team Spirit



M&A Activities by Q3 2018

Expertise Building

Regional Expansion





PORR

Alpine

GOIDINGERBAU

nägele

Corporate Sustainability

DONE: KEY DATA 16/17¹

- Increased recycling (+35.8%)
- Reduced energy use (-2.8%)
- Reduced accident frequency (-31.4%)
- Improved value added (+15.6%)
- Increased **R&D** (+20%)
- Compliance Management System certified (first in construction)
- bee@PORR: more than 30 venues with hives

GOALS¹

- Health:
 - Vision Zero: accident frequency < 10
 - Health management system
- Education
 - PORR Academy; 5% apprentices
- Compliance
- Diversity
- Environmental
 - 1.5% savings in energy/emissions, etc.
- Procurement



¹ More detailed analysis can be found in the Corporate Sustainability Report 2016/2017

Best Place to Work @ PORR

WAR FOR TALENT

- Employees and clients require highly flexible organisations
- Demographics lead to a shortage of skilled employees
- Urbanisation results in a local concentration of demand

OUR ANSWER: BEST PLACE TO WORK - Concept

Work&Life@PORR

- Flexible models of working hours and leave
- Nursing and health support programs (smoke free environment, annual health day)
- OPEN SPACE offices

PORR Academy

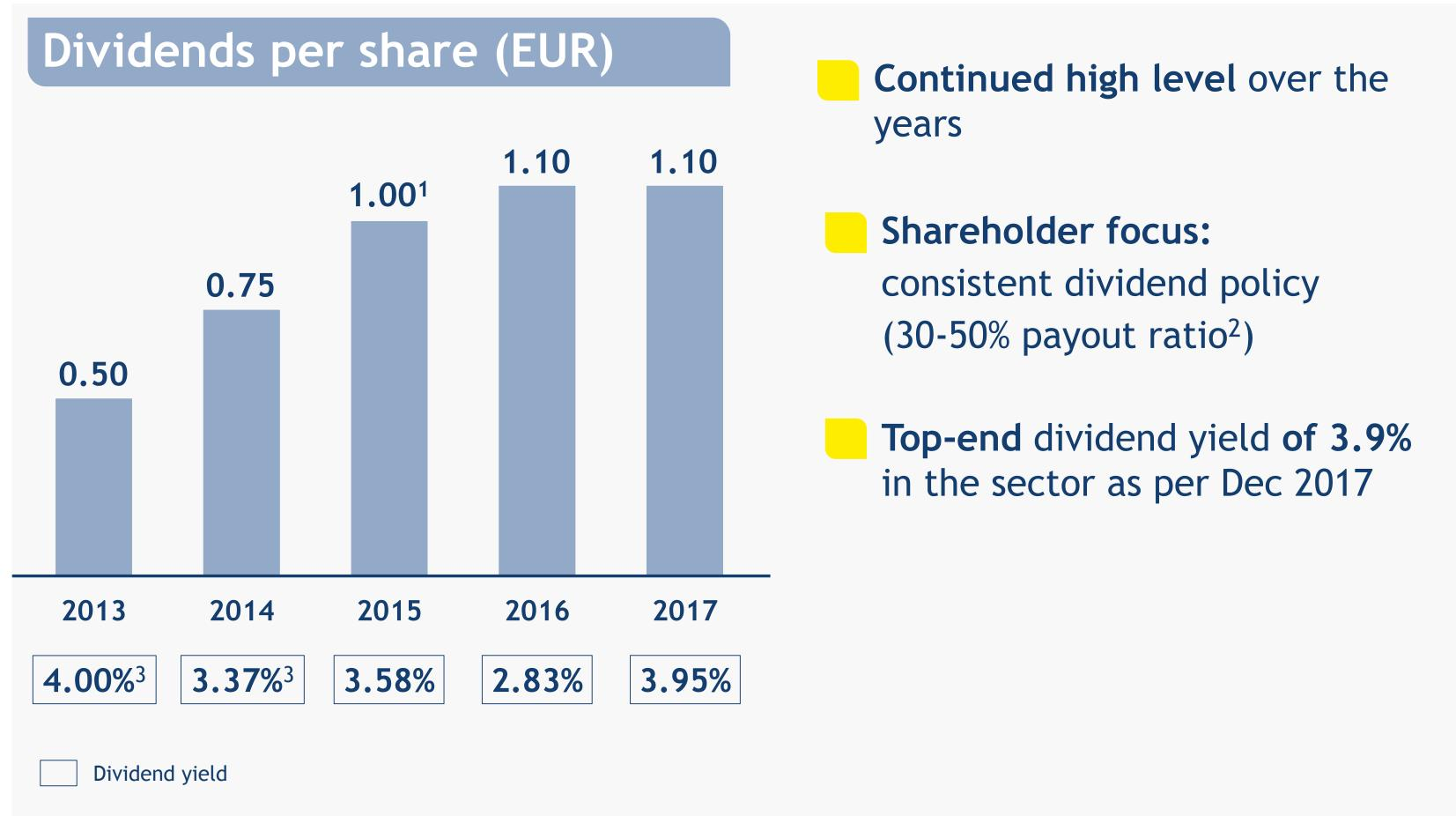
- Attractive trainings for blue-and white-collar workers
- In-house education for international deployments

Diversity@PORR

- Women@PORR: Promotion of women
- Openness for religious, ethnical and sexual diversity



Stable Dividend Policy



¹ In 2015 excluding additional scrip dividend

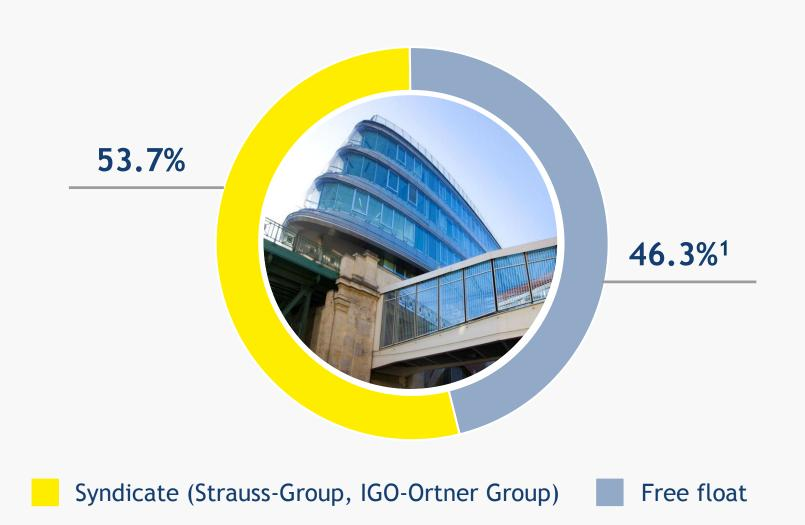


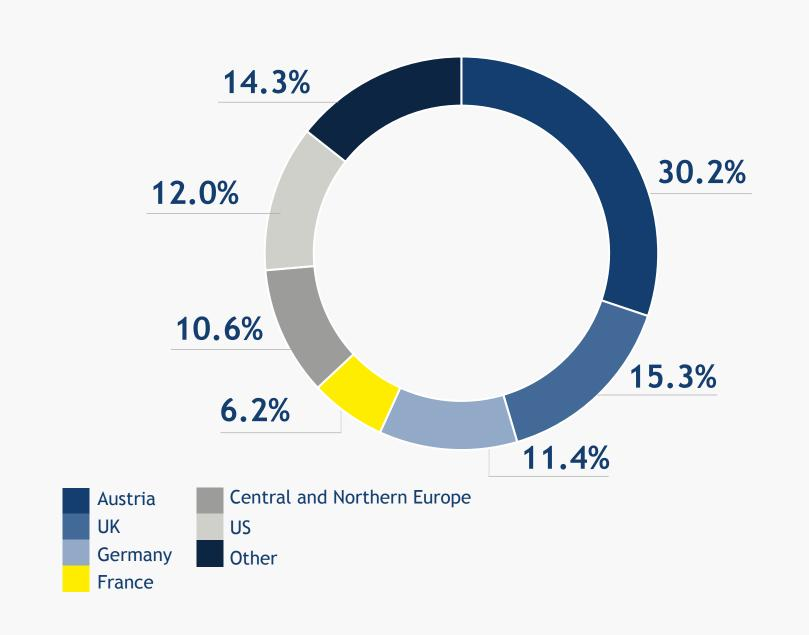
² Based on net profit and depending on M&A strategy

³ Restated excl. discontinued operations

Shareholder Structure







¹ of which 5.85% Heitkamp Construction GmbH, 4.05% Wellington Management Group LLP and 3.42% PORR Management and PORR AG (treasury shares)



Financial Performance



Key Financials

Key Earnings Figures ¹ (EURm)	Q3 2018	% △	Q3 2017
Production output	4,055.1	21.3%	3,343.4
Revenue	3,644.4	20.9%	3,015.1
EBT	31.2	9.9%	28.4
Net profit	23.3	9.1%	21.3
Key Assets and Financial Figures ¹ (EURm)	30.09.2018	% △	31.12.2017
Total assets	3,249.7	12.6%	2,884.8
Equity	578.9	(3.0%)	597.0
Equity ratio	17.8%	(2.9 PP)	20.7%
Net debt/Net cash	460.3	>100.0%	147.4
Key Share Data ¹ (EURm)	30.09.2018	% △	31.09.2017
Number of shares (weighted average)	29,095,000	-	29,095,000
Market capitalisation	741.9	(4.6%)	777.6

¹ Rounding differences can appear



Consolidated Income Statement

EUR m ¹	Q3 2018	Q3 2017	2017	% Q3 18/17
Production output ²	4,055.1	3,343.4	4,738.2	21.3%
Revenue	3,644.4	3,015.1	4,292.9	20.9%
Share of profit/loss of companies accounted for under the equity method	56.8	31.3	59.2	81.6%
Cost of materials and other related production services ³	(2,548.1)	(2,043.0)	(2,944.0)	(24.7%)
Staff expense	(874.6)	(749.0)	(1,036.1)	(16.8%)
Other operating result ⁴	(148.3)	(143.5)	(171.3)	(3.3%)
EBITDA	130.3	110.8	200.7	17.6%
- in % of Production output	3.2%	3.3%	4.2%	
Depreciation, amortisation & impairment	(87.7)	(77.7)	(110.5)	(12.8%)
EBIT	42.6	33.1	90.2	28.8%
- in % of Production output	1.1%	1.0%	1.9%	
Financial result	(11.4)	(4.7)	(4.9)	(>100.0%)
EBT	31.2	28.4	85.3	9.9%
- in % of Production output	0.8%	0.8%	1.8%	
Taxes	(7.9)	(7.0)	(21.6)	(12.2%)
Profit for the period	23.3	21.3	63.7	9.1%

¹ Rounding differences may appear

⁴ Own work capitalised in non-current assets included



Investor Presentation • 22/01/2019 • 33

² Output of consortiums and all associates are included proportionally in production output which deviates from revenues pursuant to IFRS

³ Cost of materials = material expenses + purchased services

Key Ratios

EUR m ¹	Q3 2018	Q3 2017	2017	Δ Q3 18/17
Production output ²	4,055.1	3,343.4	4,738.2	21.3%
Revenue	3,644.4	3,015.1	4,292.9	20.9%
Ratio of profit/loss of companies (at equity)	1.4%	0.9%	1.2%	0.5 PP
Material cost ratio ³	(62.8%)	(61.1%)	(62.1%)	(1.7 PP)
Personnel cost ratio	(21.6%)	(22.4%)	(21.9%)	0.8 PP
Others ⁴	(3.7%)	(4.3%)	(3.6%)	(0.6 PP)
EBITDA	130.3	110.8	200.7	17.6%
- in % of Production output	3.2%	3.3%	4.2%	(0.1 PP)
Depreciation, amortisation & impairment	(2.2%)	(2.3%)	(2.3%)	0.2 PP
EBIT	42.6	33.1	90.2	28.8%
- in % of Production output	1.1%	1.0%	1.9%	0.1 PP
Financial result	(0.3%)	(0.1%)	(0.1%)	(0.1 PP)
EBT	31.2	28.4	85.3	9.9%
- in % of Production output	0.8%	0.8%	1.8%	-
Taxes	(0.2%)	(0.2%)	(0.5%)	-
Profit for the period	23.3	21.3	63.7	1.9

⁴ Own work capitalised in non-current assets included



Investor Presentation • 22/01/2019 • 34

Rounding differences may appear
 Output of consortiums and all associates are included proportionally in production output which deviates from revenues pursuant to IFRS

³ Cost of materials = material expenses + purchased services

Statement of Financial Position

EUR m		30.09.2018	31.12.2017	31.12.2016
	Non-current assets	1,044.6	1,037.1	801.3
Assets	Current assets	2,205.1	1,847.6	1,560.8
	Total assets	3,249.7	2,884.8	2,362.1
	Equity ¹	578.9	597.0	440.9
ty & ities	Non-current liabilites	672.8	587.1	562.7
Equi	Current liabilities	1,998.0	1,700.7	1,358.5
	Total equity and liabilities	3,249.7	2,884.8	2,362.1
Dation	Net debt/Net cash ²	460.3	147.4	(53.3)
Ratios:	Equity ratio	17.8%	20.7%	18.7%



 ¹ Incl. Non-controlling interests
 ² Bonds & SSD plus financial liabilities less cash and cash equivalents

Business Units (1/2)

Production output per 30.09.2018

BU 1 AT/CH/CZ

BU 2 GERMANY BU 3
INTERNATIONAL

BU 4
ENVIRONMENTAL,
HEALTHCARE & SERV.

Prod. output¹ (in EUR m)

1,966 Share: 48%

678 Share: 17%

1,190 Share: **29**% **179** Share: **4**%

Description

- PORR's largest business unit
- Home markets
 providing nearly all
 construction services
- Residential, office, industrial and road construction

- PORR's 2nd largest single market
- Home market providing all construction services
- Residential, office, industrial, road construction and special ground works (Franki, Stump)

- PORR's unit for technical leadership
- Focus on project business
- Especially tunnel and railway construction

- PORR's unit for promising niches
- Focus on project business
- Demolition, waste treatment, PPP, recycling, health care, property & facility management

Regional Focus











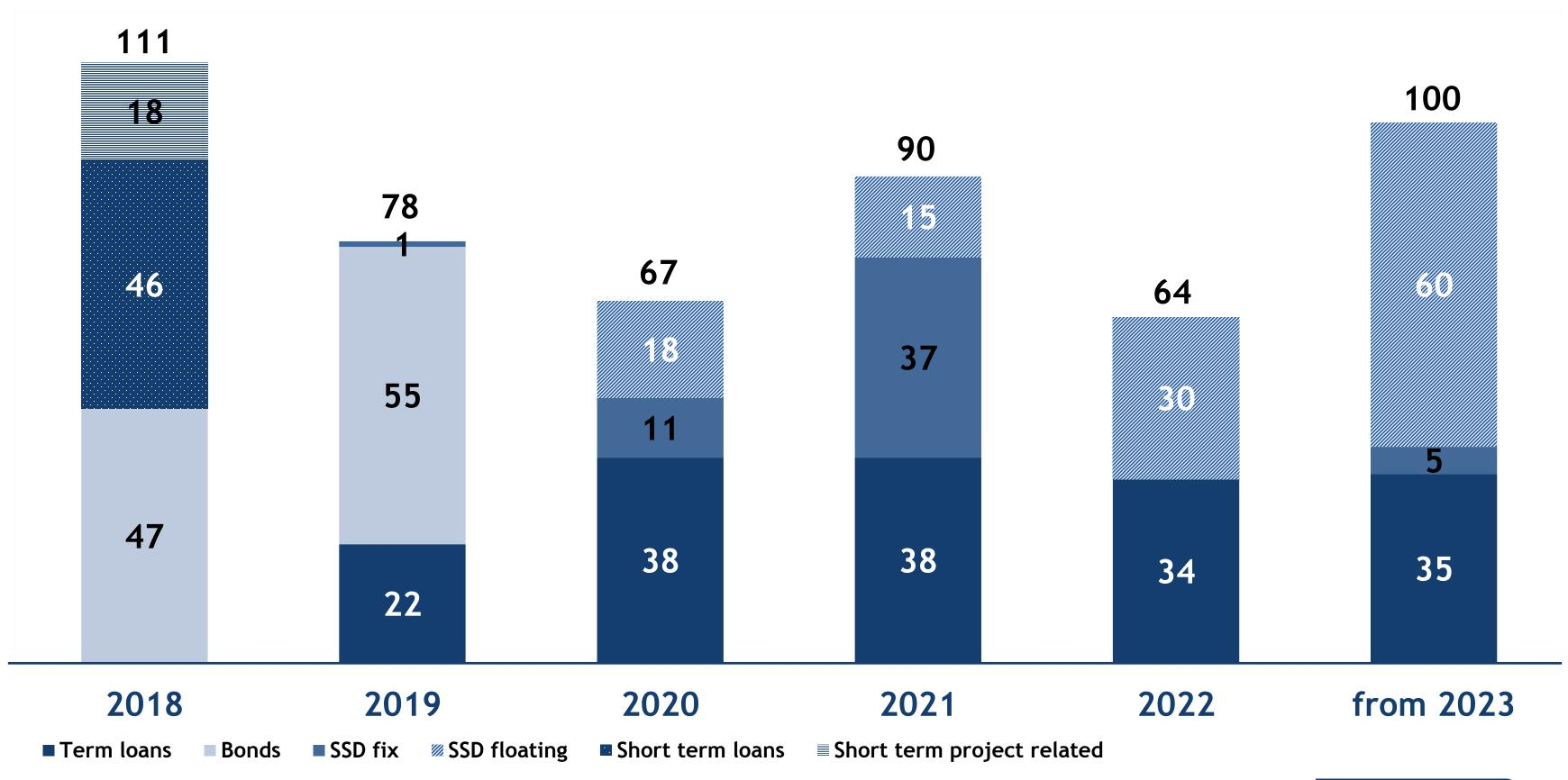


Business Units (2/2)

Eur m % growth per 30.09.2018	Output	Backlog	Comments
BU 1	1,996.0 +15%	2,188 +4%	 Strong market position in Austria Austria, Czech Republic grew most Large-scale projects in building construction and industrial engineering
BU 2	677.9 +27%	1,609 +49%	 Realignment becomes visible Industrial engineering/road construction on a high level 2030 investment plan into infrastructure: project potential for the next years
BU 3	1,189.7 +31%	2,775 +15%	 Order intake on a high level (infrastructure tunnelling projects) Poland: double digit price increase for raw materials, logistics, subcontractors, overheated labour market Further projects from EU-Cohesion fund in Poland expected
BU 4	179.2 +10%	202 +63%	 Niches targeted (environmental engineering, facades, sewage) Steady increase of orders



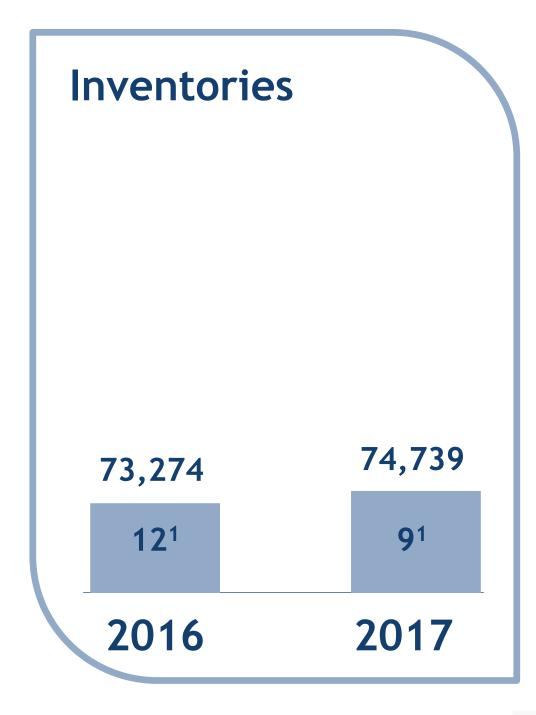
Maturity Profile of PORR's Financial Liabilities as of 30.09.2018

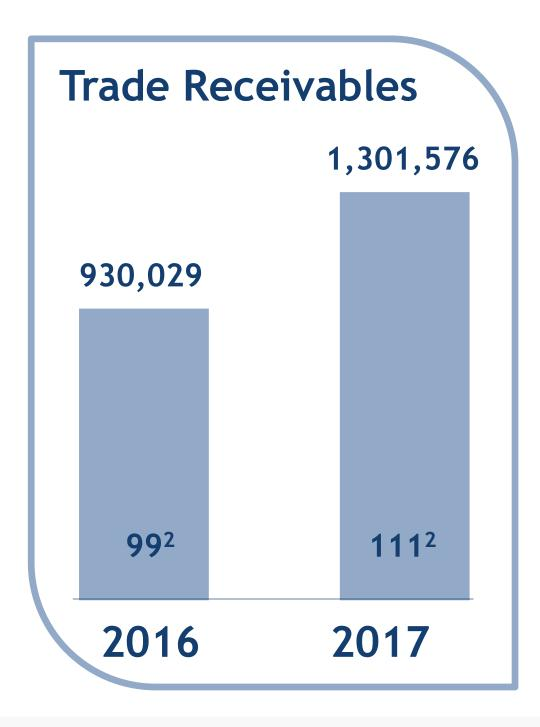


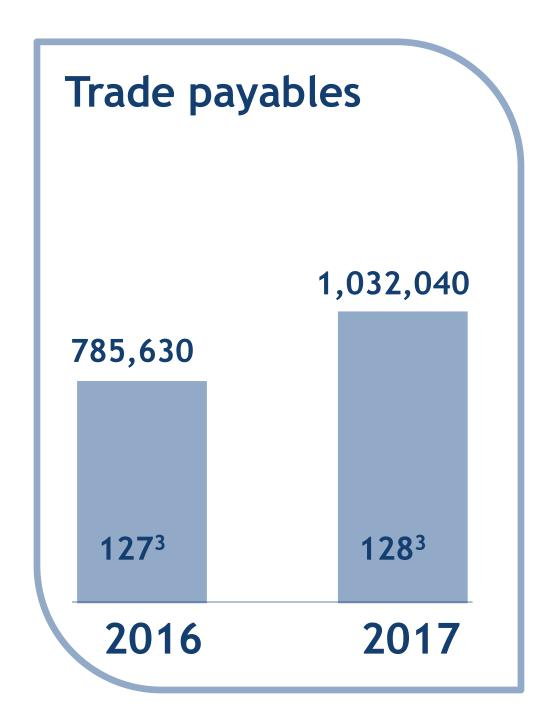
Comment: Chart excludes leasing liabilities and FX-hedge-liabilities. Figures are in EUR m.



Net Working Capital Development









 tEUR
 % of sales

 2016: 217,673
 6.4%

 2017: 344,275
 8.0%

Main topics 2017:

- Newly consolidated companies
- Growth
- Large-scale infrastructure projects



¹ DIO (days inventory outstanding) ² DSO (days sales outstanding) ³ DPO (days payable outstanding) Investor Presentation ● 22/01/2019 ● 39

Landmark Projects

Expressway S17 Ryki

Country: PL

Value: EUR 117.3m Schedule: 2014-2019



Europaallee Zürich Lots

Country: CH

Value: EUR 152.5m Schedule: 2015-2020



2021

FAIR ring accelerator, Darmstadt

Country: DE

Value: EUR 207.0m Schedule: 2018-2021



Brenner Base Tunnel

Country: AT

2024

Value: EUR 531.3m Schedule: 2018-2024



2019

2020

ARGE Tunnel Albaufstieg

Country: DE

Value: EUR 368.2m Schedule: 2012-2019



Investor Presentation • 22/01/2019 • 40

LK 93 Czechowice Dziedzice - Oswiecim

Country: PL

Value: EUR 115.5m Schedule: 2018-2021



Expressway S61 Szczuczyn - Elk

Country: PL

Value: EUR 97.7m Schedule: 2018-2021





Top Order Intakes 2017/2018

- A1 Rhine Bridge Leverkusen/DE/304.8m
- Deep Tunnel Stormwater, Dubai/AE/139.4m
- Musaimeer Pumping Station, Qatar /AE/99.8m
- S-Bahn-Tunnel Erdinger Ringschluss/DE/92.5m
- Office Build. Baloise Park, Basel/CH/86.5m

- S6 Expressway, Bozepole-Luzino/PL/63.8m
- Appartmentbldgs. Thulestr., Berlin/DE/n.a.
- Office Bldgs. QBC 1+2, Vienna/AT/n.a.
- Asphalting Works Lots 1-8, Arad/RO/21.7m
- App. Bldgs. Posthof, Erfurt/DE/19.5m

Q1 18

Q3 18

- Prelim. works FAIR ring acc./DE/207.0m
- Nowe Miasto Lubaw Ringroad/PL/62.1m
- Office Bldg. Franklinturm, Zurich/CH/60.9m
- Bosch semiconductor, Dresden/DE/41.2m
- App. Bldg. Sirius, Vienna/AT/36.2m

- Arge H51 Pfons-Brenner/AT/531.3m
- LK 93 Oswiecim Czechowice-Dziedczice /PL/115.5m
- Szczuczyn Elk, S61 ex. route/PL/92.7m
- NOC 2.3. Regerstraße, Munich/DE/75.3m
- Projekt Korso Meiereistraße, Vienna/AT/41.6m



IR Information for PORR AG

Share Information

Share price ¹	EUR 18.90
Market capitalisation	EUR 549.9m
Official market	Vienna Stock Exchange Prime Market
Number of shares outstanding	29,095,000
Ticker symbol	POS VI
ISIN	AT0000609607

IR Contact

For further information please contact the Investor Relations department

T +43 (0) 50 626-1763

IR@porr-group.com

Financial calendar

29 April, 2019: Annual Report 2018

28 May, 2019: Q1 Result 2019

29 May, 2019: Annual General Meeting 2019

04 Jun, 2019: Trade Ex-dividend

05 Jun, 2019: Record Date Dividend

06 Jun, 2019: Dividend Payout Day

29 Aug, 2019: Half Year Result 2019

28 Nov, 2019: Q3 Result 2019



¹ as of November 28th, 2018

Analyses & Coverage

Research Reports

Institution	Analyst	Price Target	Recommendation	Last Update
Kepler Cheuvreux	Stephan Trubrich	20.0	Hold	30.11.2018
SRC Research	Stefan Scharff	33.0	Buy	29.11.2018
ERSTE Group	Daniel Lion	33.7	Buy	10.09.2018
Hauck & Aufhäuser	Aliaksandr Halitsa	30.0	Hold	31.08.2018
Raiffeisen Centrobank	Markus Remis	30.0	Hold	29.08.2018

